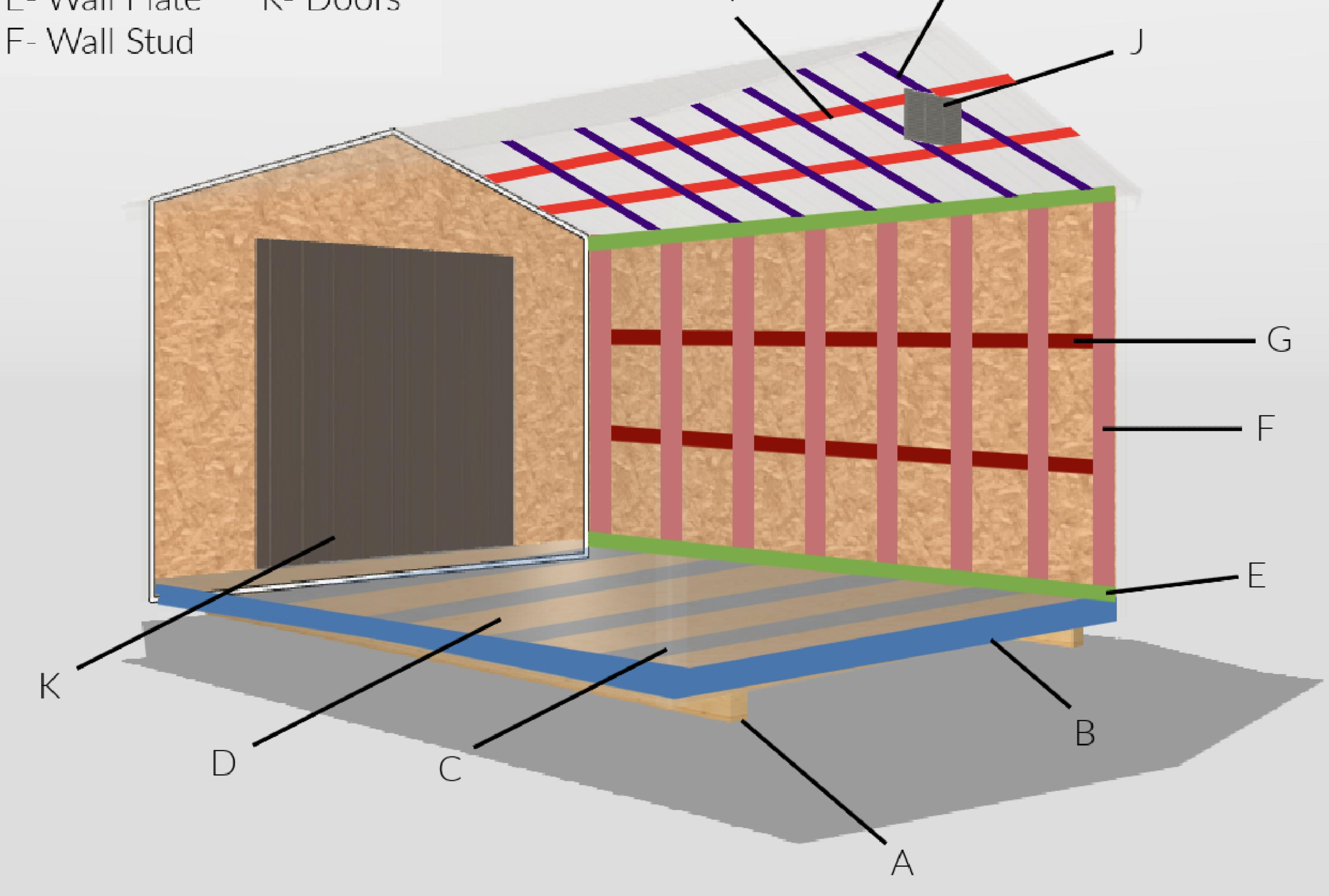
Shedology 101

Н

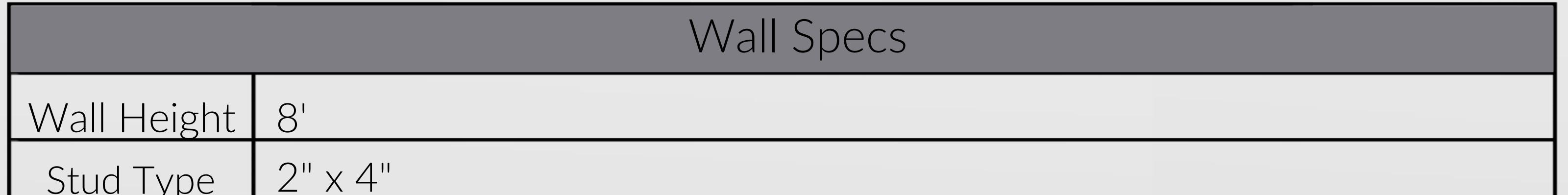
A- Runner
B- Rim Joist
C- Floor Joist
D- Flooring
E- Wall Plate
K- Doors



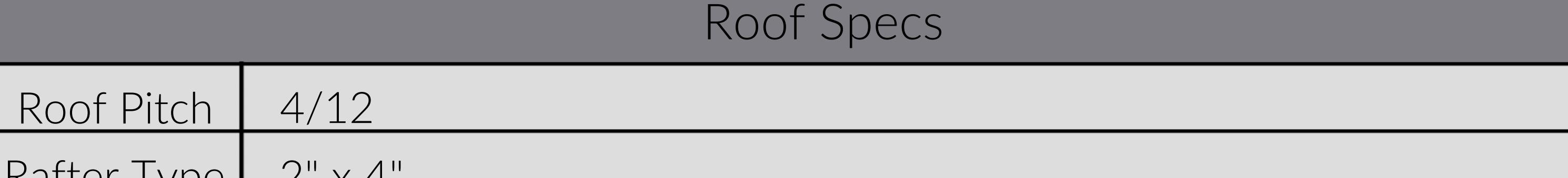


**This diagram shows commonly referred to components and does not show all components that may make up a building. This is a generic diagram and it is important to remember all builders/brands construct their buildings differently. If you have a question regarding a particular component please reach out to your local sales rep, check out the models additional specifications on our website, or call us (270) 789 - 4236.

Additional Specifications Valley View - Garage



	Stud Lype			
	Stud Spacing	16" o.c		
	Siding	LP SmartSide Premium Siding		
	Trim	LP SmartSide Premium Siding		
	Sheathing	None		
	Vents	1 Metal vent placed at each gable. 2 metal vents total.		
Doof Spoce				



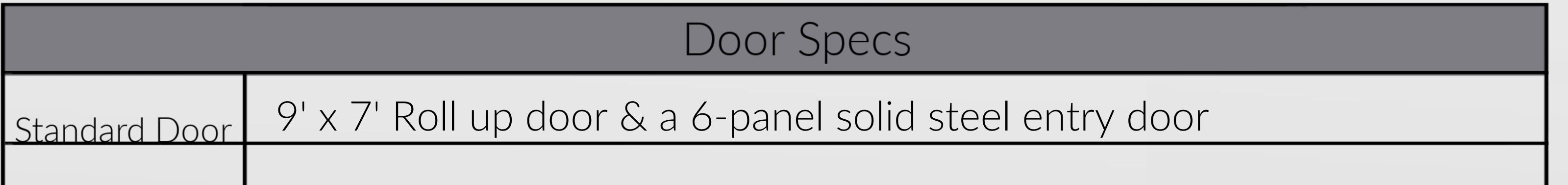
L	Ratter Type	2" X 4"
	Rafter Spacing	24" o.c
	Roof Type	29 Guage Metal
	Sheathing	R-Foil Insulation

	Floor Specs		
Joist Type	2" x 6" Pressure treated		
Joist Spacing	12" o.c		
Flooring	3/4" Advantech		

Runner # 4



Additional Specifications Valley View - Garage



Door Opening

Threshold Heavy duty aluminum diamond plate

Standard Features

(1) 2' x 3' Aluminum window





888 SUPER SATIN 100% ACRYLIC COATING

DURABLE TOUGH FINISH
SOAP & WATER CLEANUP
UV PROTECTION AGAINST SUN DAMAGE
RESISTS CRACKING, PEELING & FADING





10 YEAR NO-FADE

GUARANTEE




Navy Blue

Pequea Green

Plantation Brown

Red Delicious

Shed Gray



Featuring a durable finish that's resistant to fading, cracking, blistering or chalking. Super Satin Paint by Haley Paint adds a premium and professional finish



to any outdoor structure. In addition the Super Satin

paint offers excellent flow and leveling over the grain texture of all wood substrates. 10 Year No-Fade

guarentee / 25 Year Adhesion Promise!

Silver Maple



2 Late

ctio

201



Actual colors may vary from on-screen representation. Confirm your color choice prior to purchase by purchasing urethane & stain sample or by requesting one of our paint chips.

















Actual colors may vary from on-screen representation. Confirm your color choice prior to purchase by purchasing urethane & stain sample or by requesting (i) one of our paint chips.



Graber Post Buildings, Inc.



Hartford Green



Black

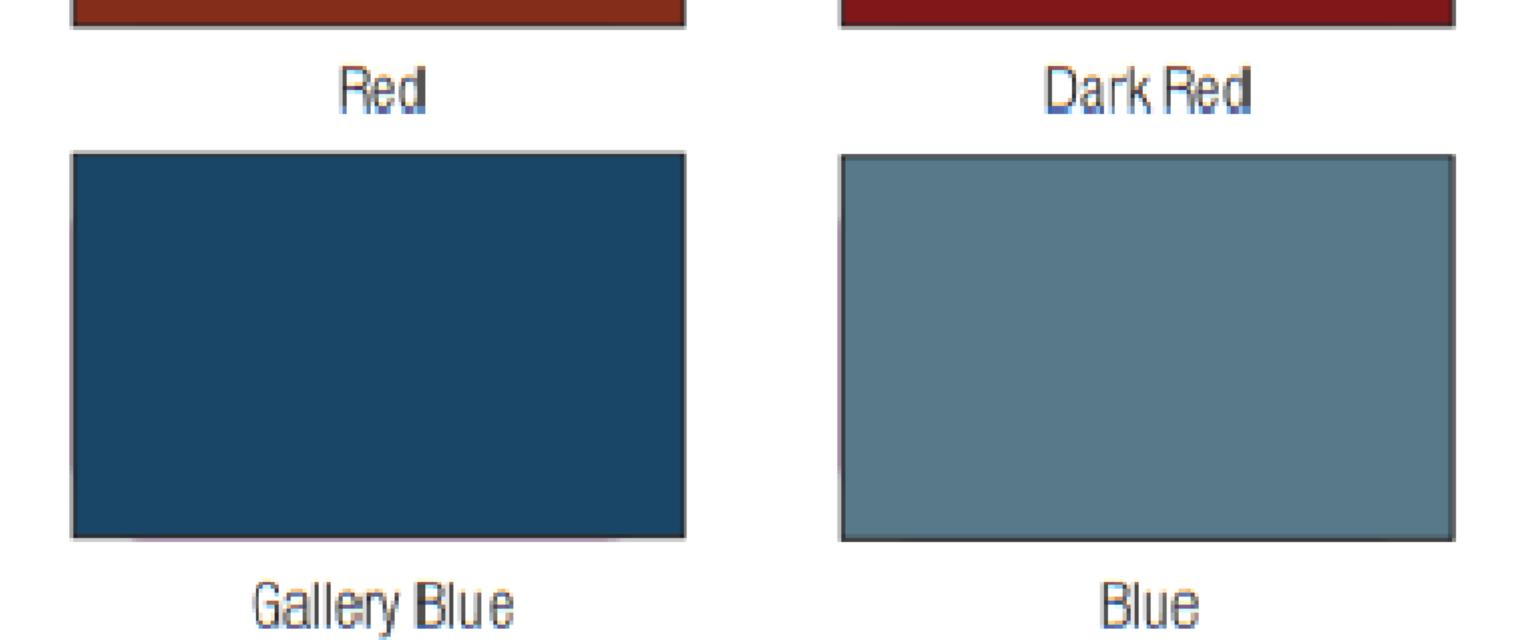



Charcoal











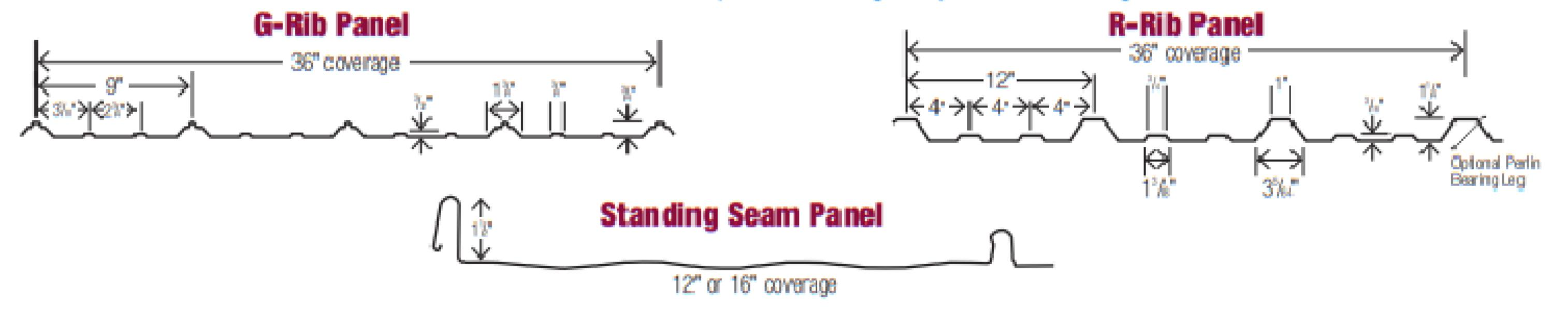
Crimson Red

Burgundy

AkzoNobel

COVERAGE Our 3/4" rib with its anti-siphon feature gives you a weather-tight seal.

1.00



The above colors are intended only as an approximation of actual colors. Exact color chips can be supplied if required. Color prices may vary. Call to check on availability of colors for 26 gauge.